
The State of Violence in California

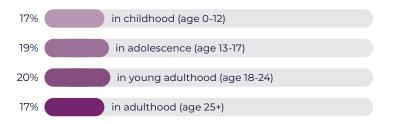
CALIFORNIA VIOLENCE EXPERIENCES SURVEY (CalVEX) 2023



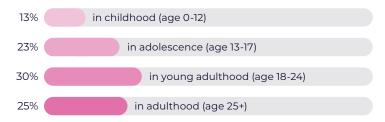
7 Californians (5%) have experienced physical violence in the past year.

- In 2023, more than **550,000 women** and **900,000 men** in California were victims of physical violence.
- In 2023, more than 1.5 million women and 900,000 men in California were victims of sexual harassment or assault.

Physical violence experiences were common across the lifespan.



Sexual violence experiences were most common in adolescence through adulthood.

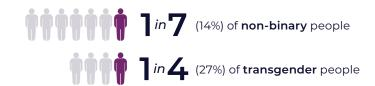


in 2 California adults (46%) have experienced some form of IPV* in their lifetime.

- 6% of both women and men and 16% of non-binary people reported experiencing at least one of 22 assessed forms of IPV in the past year.
- 1 in 30 California adults (3%)—almost 1 million experienced physical or sexual IPV in the past year.

*Intimate partner violence includes emotional, controlling, threatening, physical, or sexual violence.

NON-BINARY and TRANSGENDER PEOPLE EXPERIENCE **VERY HIGH RATES OF PHYSICAL and SEXUAL VIOLENCE**



reported past year physical violence



reported past year sexual violence

THE HEALTH CONSEQUENCES of VIOLENCE ARE DIRE

People who experience physical or sexual violence are:



more likely to report serious consideration of suicide

more likely to report recent X substance misuse

more likely to report severe **depression** and/or **anxiety** symptoms

About the survey The final sample included 3,560 respondents— 2,013 women; 1,483 men; 64 people who identify as non-binary, genderqueer, gender fluid, or other self-described gender identity. The survey was conducted online by NORC at the University of Chicago from March to May 2023.

© 2023 California Department of Public Health. Funded under contract # 22-10916



